FLOOR PLANS

GREENVIEW BY



EMAAR SOUTH



EMAAR SOUTH

STYLE 1

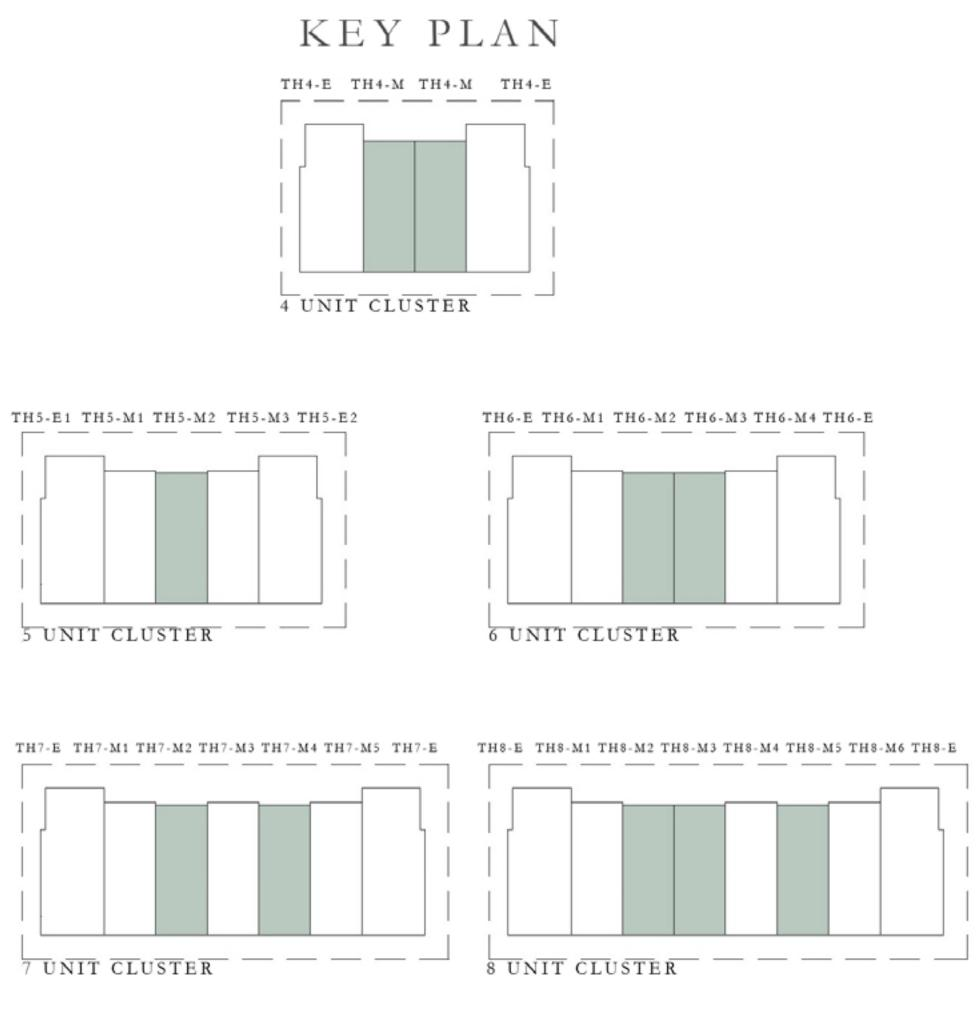
3 BEDROOM

ΤΥΡΕ Α

UNIT

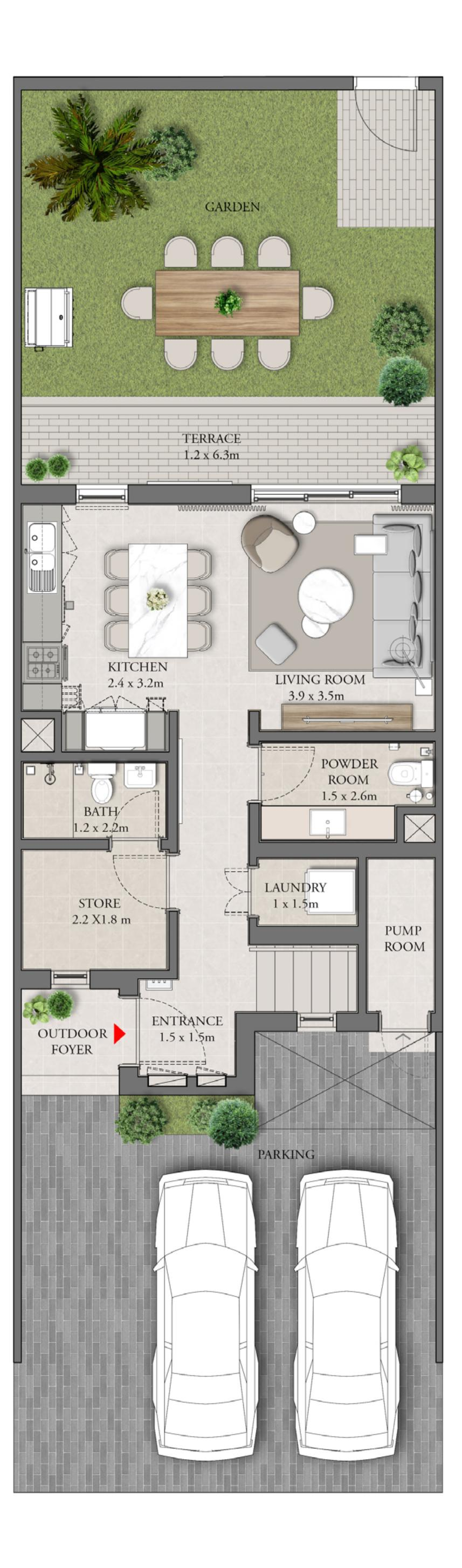
TOTAL AREA

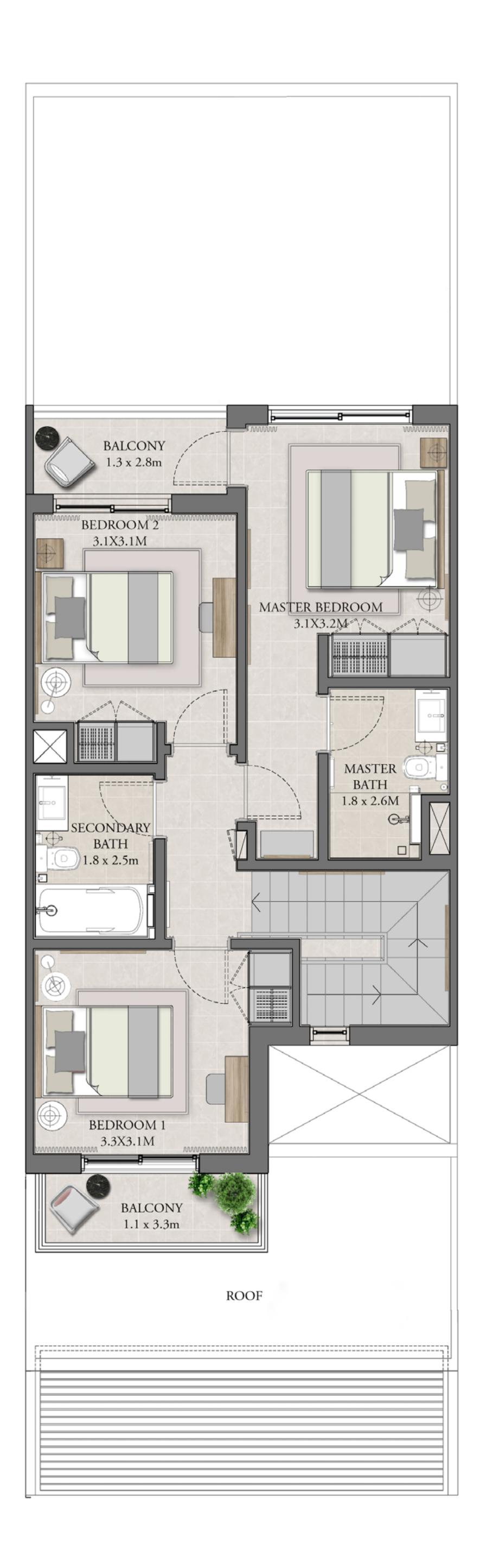
TH4 - M	1,936.21 SQ.FT.	179.88 SQ.M.
TH5 - M2 TH6 - M3 TH7 - M2	1,941.05 SQ.FT.	180.33 SQ.M.
TH6 - M2 TH8 - M2	1,940.09 SQ.FT.	180.24 SQ.M.
TH7 - M4 TH8 - M5	1,941.48 SQ.FT.	180.37 SQ.M.
TH8 - M3	1,940.73 SQ.FT.	180.30 SQ.M.



FLOOR PLAN 1. All dimensions are in imperial and metric, and measured from finish to finish excluding construction tolerances. 2. All materials, dimensions, and drawings are approximate only. 3. Information is subject to change without notice, at developer's absolute discretion. 4. Actual area may vary from the stated area. 5. Drawings not to scale. 6. All images used are for illustrative purposes only and do not represent the actual size, features, specifications, fittings, and furnishings. 7. The developer reserves the right to make revisions / alterations, at it's absolute discretion, without any liability whatsoever.









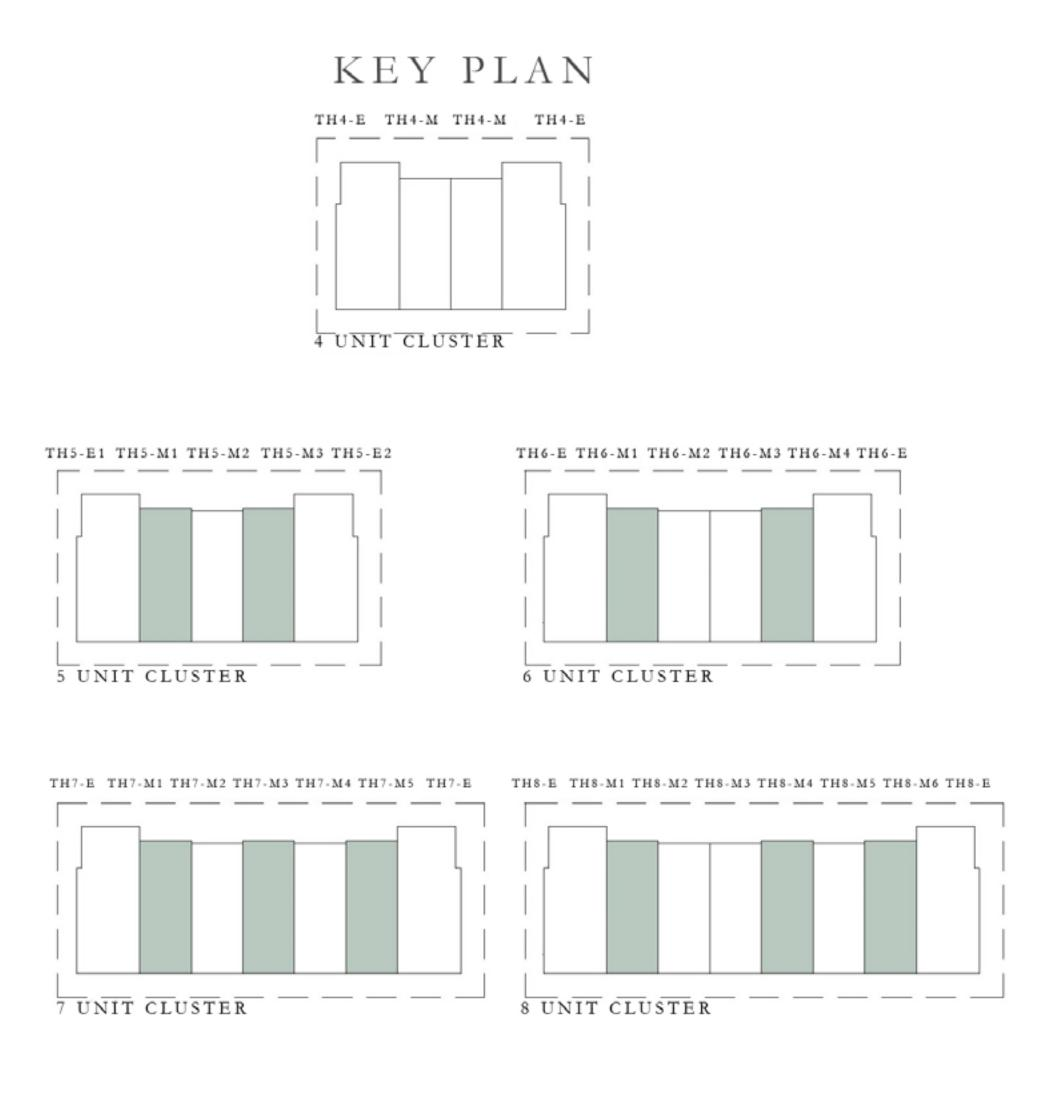
EMAAR SOUTH

STYLE 1

3 BEDROOM

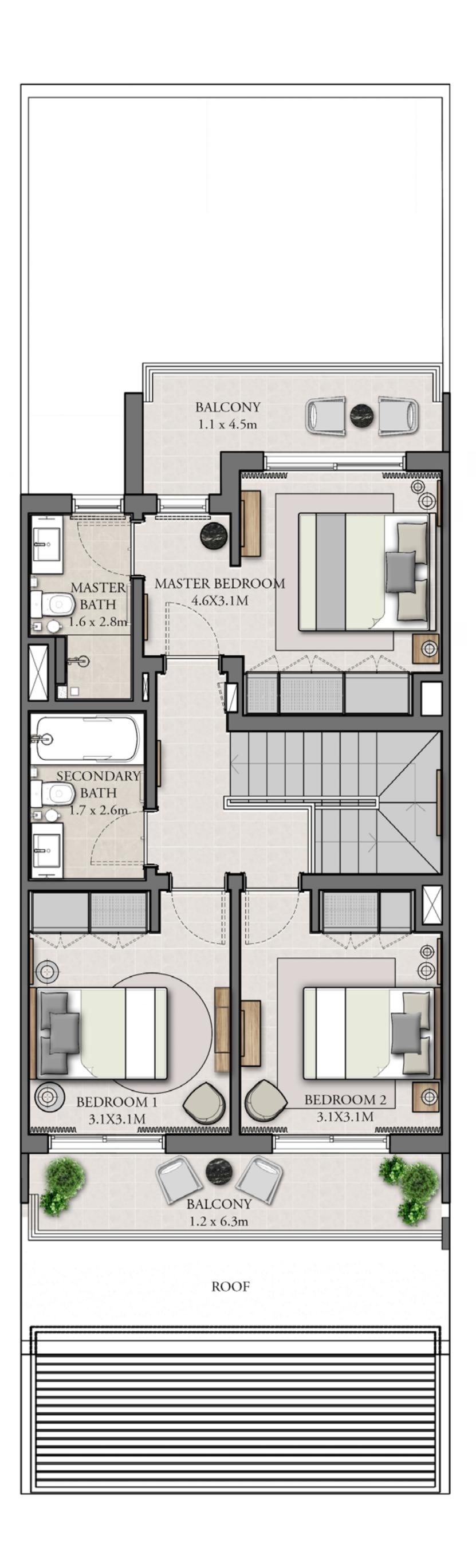
ΤΥΡΕ Β

UNIT	TOTAL AREA	
TH5 - M1 TH5 - M3 TH6 - M1 TH7 - M5 TH8 - M6	2,077.22 SQ.FT.	192.98 SQ.M.
TH6 - M4	2,076.36 SQ.FT.	192.90 SQ.M.
TH7 - M1 TH7 - M3 TH8 - M1 TH8 - M4	2,078.08 SQ.FT.	193.06 SQ.M.



FLOOR PLAN 1. All dimensions are in imperial and metric, and measured from finish to finish excluding construction tolerances. 2. All materials, dimensions, and drawings are approximate only. 3. Information is subject to change without notice, at developer's absolute discretion. 4. Actual area may vary from the stated area. 5. Drawings not to scale. 6. All images used are for illustrative purposes only and do not represent the actual size, features, specifications, fittings, and furnishings. 7. The developer reserves the right to make revisions / alterations, at it's absolute discretion, without any liability whatsoever.





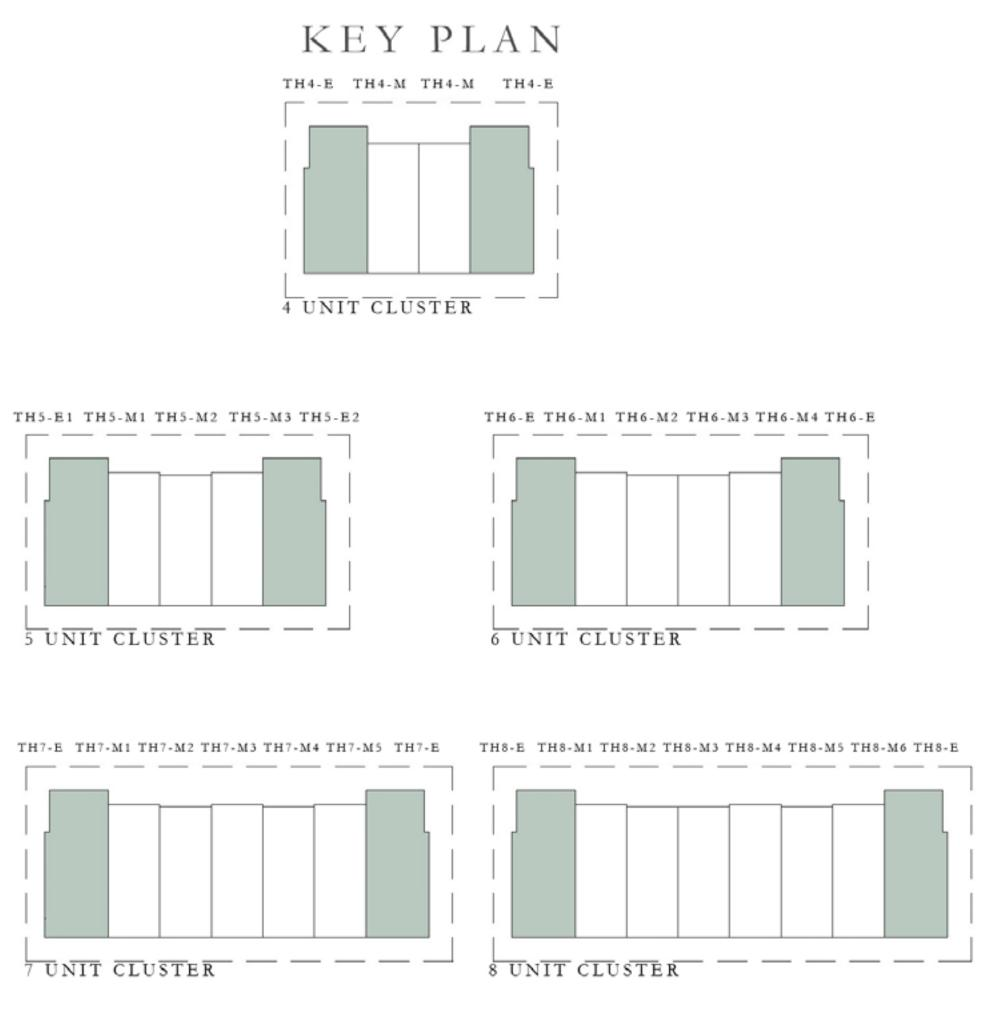


EMAAR SOUTH

STYLE 1

4 BEDROOM

UNIT	TOTAL AREA	
TH4 - E	2,394.97 SQ.FT.	222.50 SQ.M.
TH5 - E1	2,396.37 SQ.FT.	222.63 SQ.M.
TH5 - E2 TH6 - E TH7 - E TH8 - E	2,396.04 SQ.FT.	222.60 SQ.M.



FLOOR PLAN 1. All dimensions are in imperial and metric, and measured from finish to finish excluding construction tolerances. 2. All materials, dimensions, and drawings are approximate only. 3. Information is subject to change without notice, at developer's absolute discretion. 4. Actual area may vary from the stated area. 5. Drawings not to scale. 6. All images used are for illustrative purposes only and do not represent the actual size, features, specifications, fittings, and furnishings. 7. The developer reserves the right to make revisions / alterations, at it's absolute discretion, without any liability whatsoever.







EMAAR SOUTH

STYLE 2

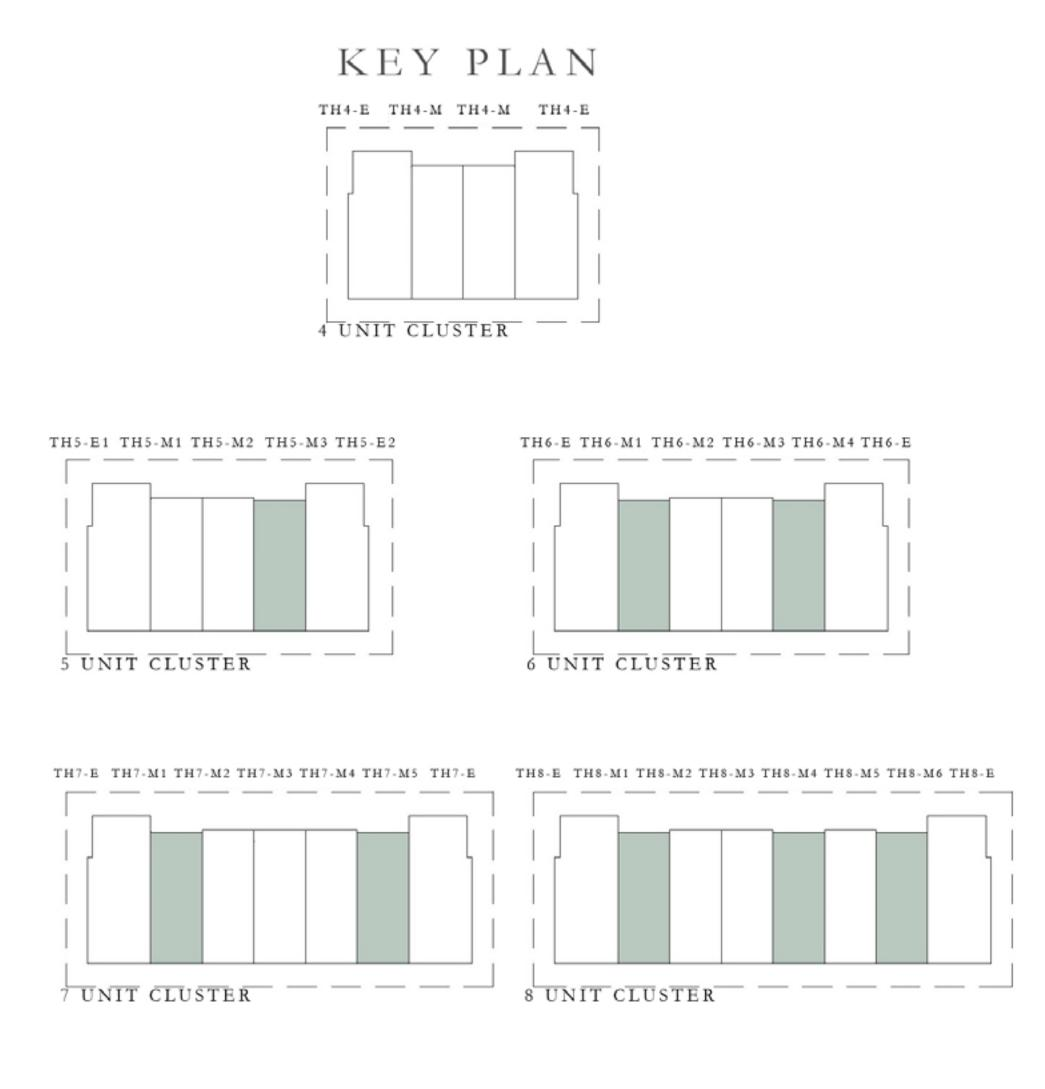
3 BEDROOM

ΤΥΡΕ Α

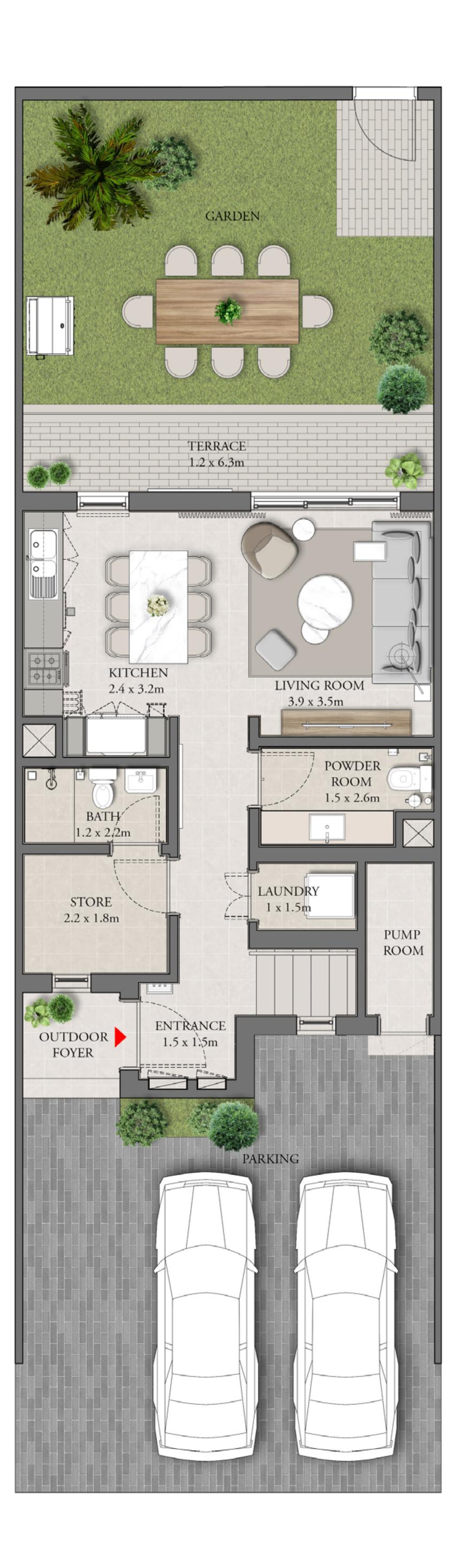
UNIT

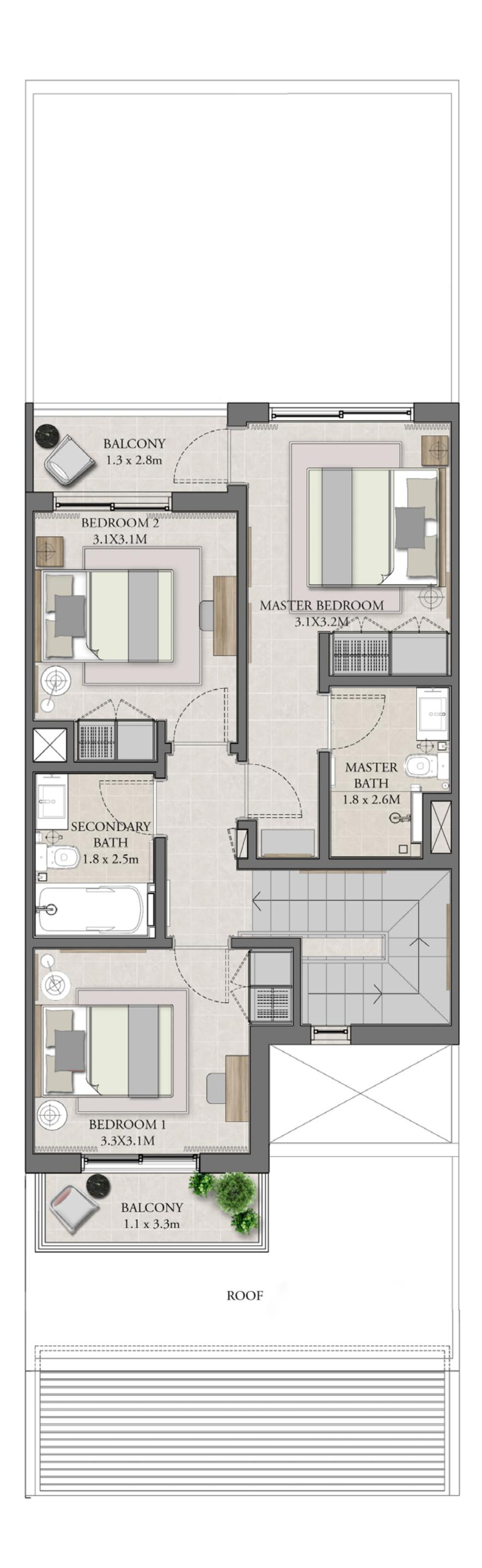
TOTAL AREA

TH5 - M2		
TH6 - M1		
TH7 - M1	1,992.29 SQ.FT.	185.09 S
TH8 - M1		
TH8 - M4		



FLOOR PLAN 1. All dimensions are in imperial and metric, and measured from finish to finish excluding construction tolerances. 2. All materials, dimensions, and drawings are approximate only. 3. Information is subject to change without notice, at developer's absolute discretion. 4. Actual area may vary from the stated area. 5. Drawings not to scale. 6. All images used are for illustrative purposes only and do not represent the actual size, features, specifications, fittings, and furnishings. 7. The developer reserves the right to make revisions / alterations, at it's absolute discretion, without any liability whatsoever.







EMAAR SOUTH

STYLE 2

3 BEDROOM

TYPE B

UNIT TOTAL AREA TH4 - M TH5 - M1 2,079.15 SQ.FT. 193.16 SQ.M. TH6 - M2 TH7 - M4 TH7 - M2 2,080.77 SQ.FT. 193.31 SQ.M. TH7 - M3 2,078.29 SQ.FT. 193.08 SQ.M. 193.34 SQ.M. TH8 - M2 2,081.09 SQ.FT. TH8 - M3 193.48 SQ.M. 2,082.60 SQ.FT. KEY PLAN TH4-E TH4-M TH4-M TH4-E 4 UNIT CLUSTER TH5-E1 TH5-M1 TH5-M2 TH5-M3 TH5-E2 TH6-E TH6-M1 TH6-M2 TH6-M3 TH6-M4 TH6-6 UNIT CLUSTER ____ 5 UNIT CLUSTER TH7-E TH7-M1 TH7-M2 TH7-M3 TH7-M4 TH7-M5 TH7-E TH8-E TH8-M1 TH8-M2 TH8-M3 TH8-M4 TH8-M5

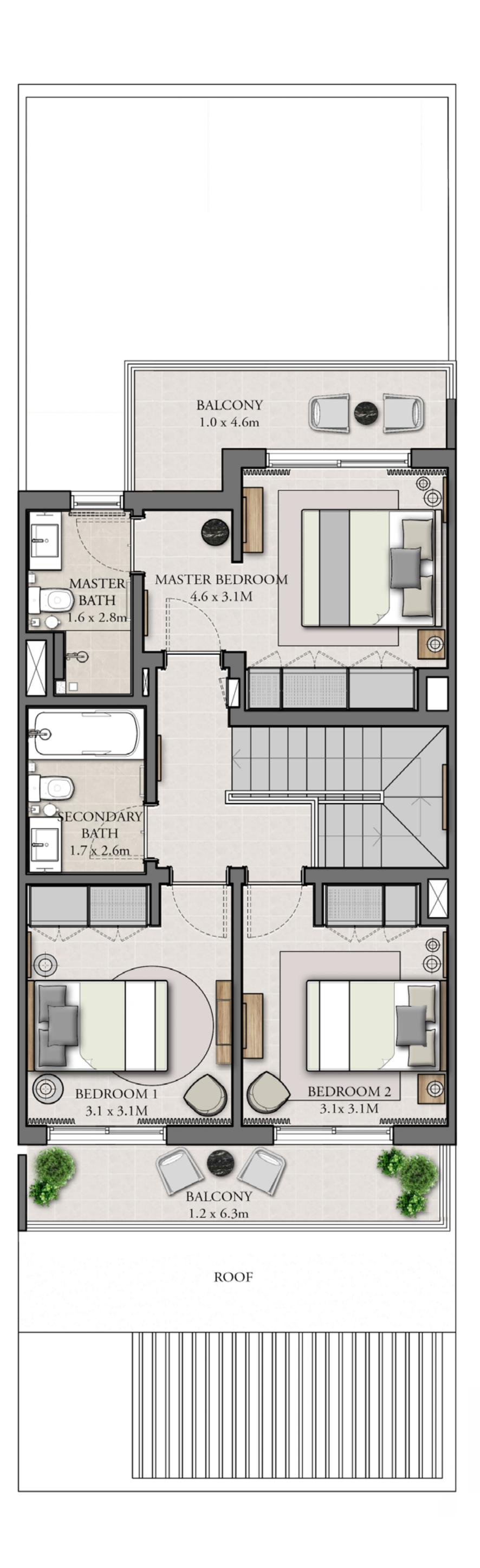
7 UNIT CLUSTER ____

FLOOR PLAN 1. All dimensions are in imperial and metric, and measured from finish to finish excluding construction tolerances. 2. All materials, dimensions, and drawings are approximate only. 3. Information is subject to change without notice, at developer's absolute discretion. 4. Actual area may vary from the stated area. 5. Drawings not to scale. 6. All images used are for illustrative purposes only and do not represent the actual size, features, specifications, fittings, and furnishings. 7. The developer reserves the right to make revisions / alterations, at it's absolute discretion, without any liability whatsoever.









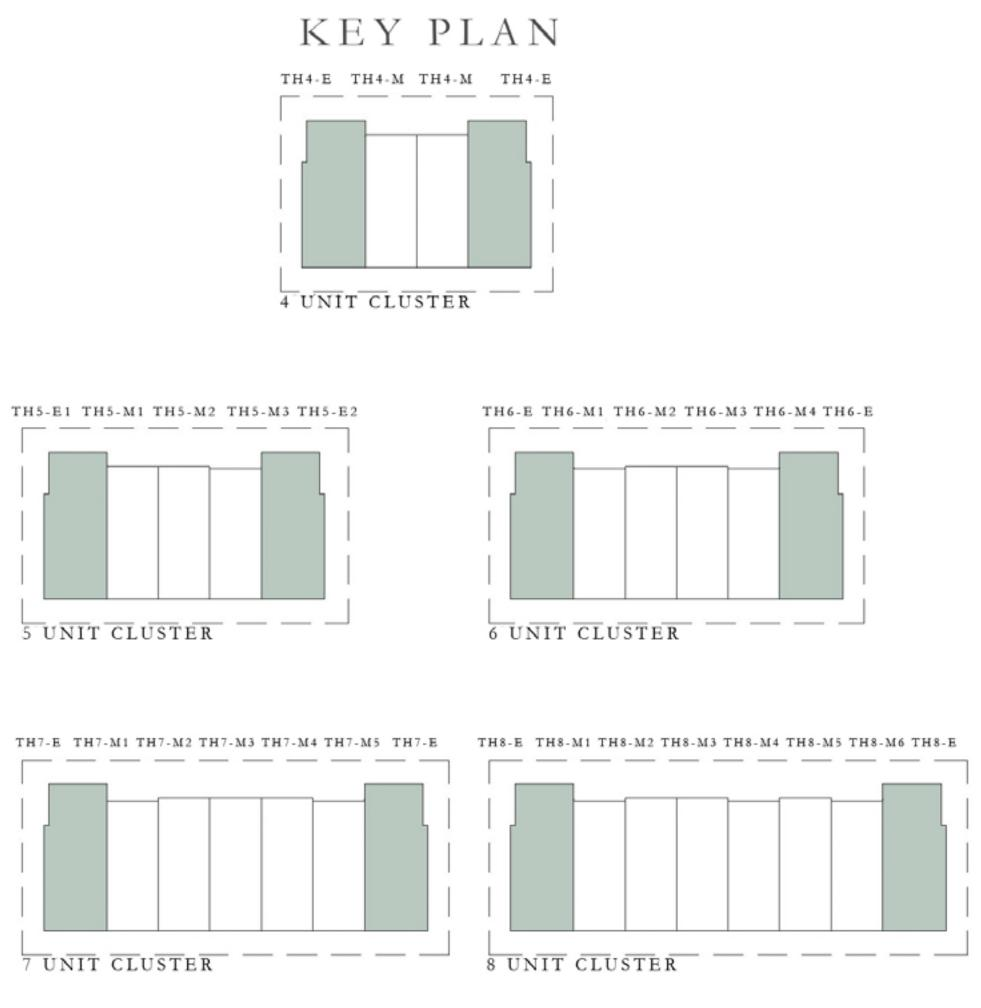


EMAAR SOUTH

STYLE 2

4 BEDROOM

UNIT	TOTAL AREA	
TH4 - E TH5 - E1 TH5 - E2	2,453.42 SQ.FT.	227.93 SQ.M.
TH6 - E TH7 - E TH8 - E	2,453.85 SQ.FT.	227.97 SQ.M.



FLOOR PLAN 1. All dimensions are in imperial and metric, and measured from finish to finish excluding construction tolerances. 2. All materials, dimensions, and drawings are approximate only. 3. Information is subject to change without notice, at developer's absolute discretion. 4. Actual area may vary from the stated area. 5. Drawings not to scale. 6. All images used are for illustrative purposes only and do not represent the actual size, features, specifications, fittings, and furnishings. 7. The developer reserves the right to make revisions / alterations, at it's absolute discretion, without any liability whatsoever.





